

Government of India
Ministry of Commerce and Industry
Department for Promotion of Industry and Internal Trade

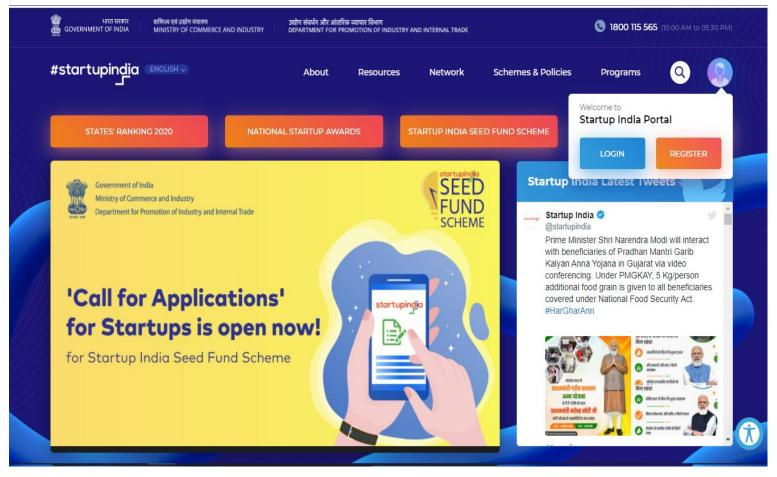




STARTUP APPLICATION WALK THROUGH GUIDE

ACCOUNT CREATION (1/5)



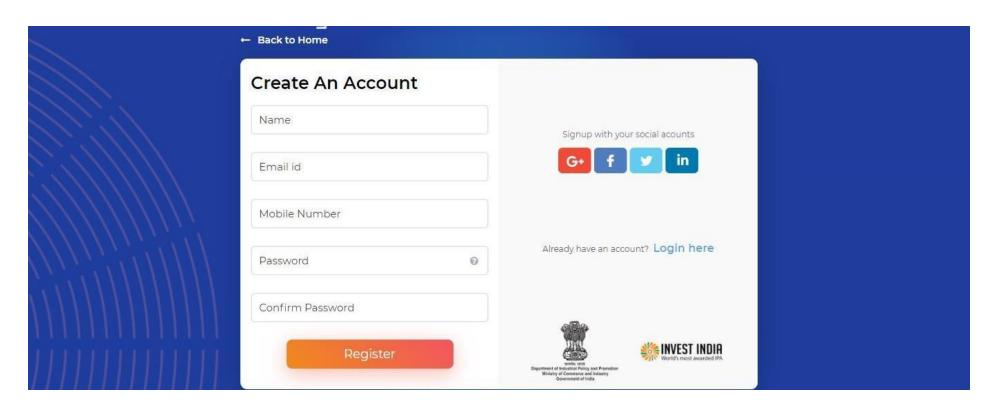


NAVIGATE TO STARTUP INDIA PORTAL AND CLICK ON REGISTER

Note: Skip this step and navigate to Application Guide slides, if you are already registered as a startup with Startup India. If you have a social media login, click here.



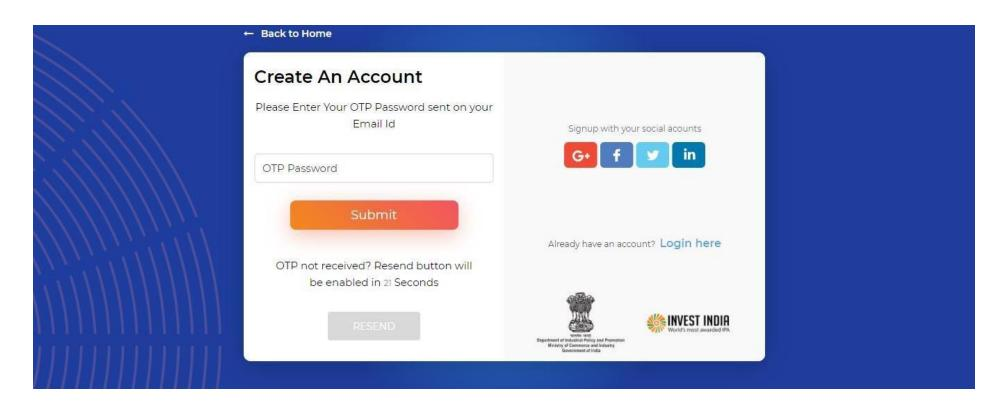
ACCOUNT CREATION (2/5)



FILL THE REQUIRED DETAILS TO CREATE AN ACCOUNT AND CLICK ON <u>REGISTER</u>



ACCOUNT CREATION (3/5)

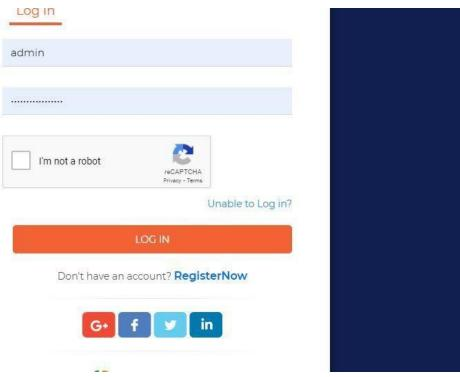


AN OTP WILL BE SENT TO YOUR REGISTERED EMAIL ID. ENTER THE OTP AND CLICK ON <u>SUBMIT</u>. IT WILL REDIRECT YOU TO STARTUP INDIA PORTAL



ACCOUNT CREATION (4/5)

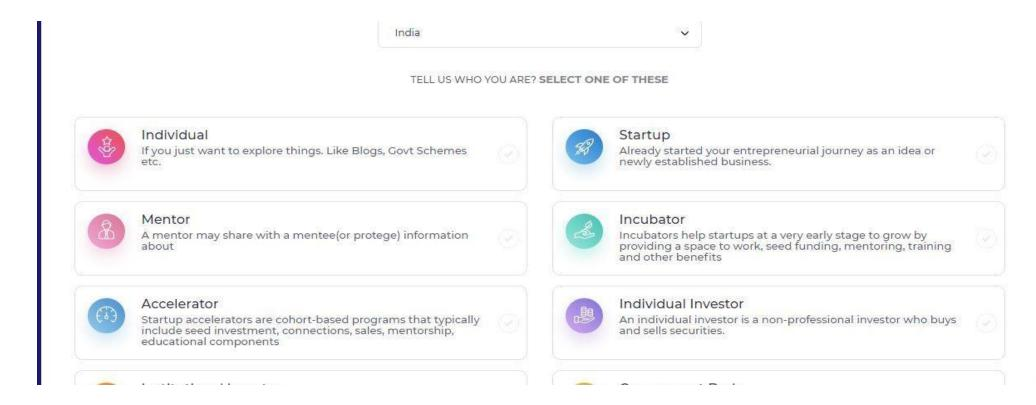




ENTER YOUR USERNAME AND PASSWORD. CLICK ON <u>LOG IN</u> AFTER THE ROBOT VERIFICATION. IT WILL REDIRECT YOU TO STARTUP INDIA PERSONA PAGE



ACCOUNT CREATION (5/5)



SELECT COUNTRY AND THEN CLICK ON THE <u>STARTUP</u> BOX. CLICK NEXT BUTTON AND THEN FILL THE FIELDS GIVEN IN FORM

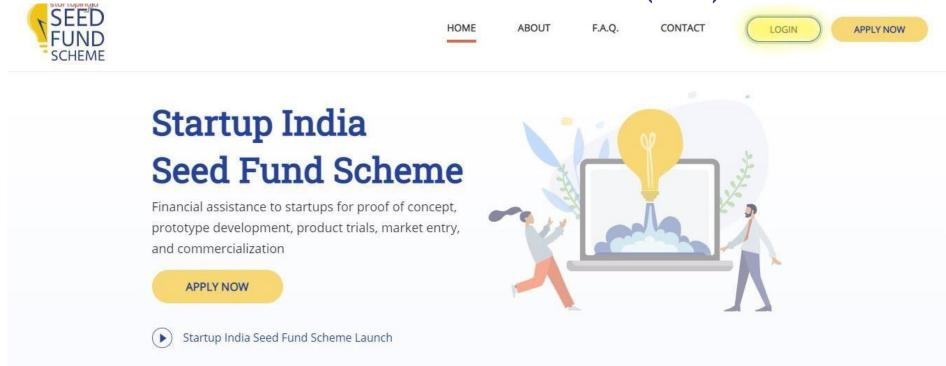


ACCOUNT CREATION FOR SOCIAL MEDIA LOGIN

- 1. LOG IN WITH THE SOCIAL ACCOUNT ON THE STARTUP INDIA WEBSITE
- 2. HOVER ON THE PROFILE ICON
- 4. CLICK ON CREATE A PASSWORD
- 5. ENTER THE NEW AND OLD PASSWORDS (PASSWORD SHOULD BE SAME)
- 6. USE YOUR EMAIL ID AS MENTIONED IN YOUR PROFILE AND THE NEWLY CREATED PASSWORD TO LOGIN TO STARTUP INDIA SEED FUND WEBSITE



APPLICATION GUIDE (1/12)

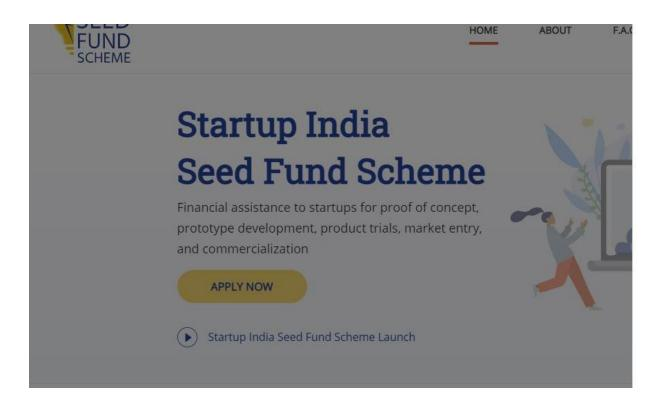


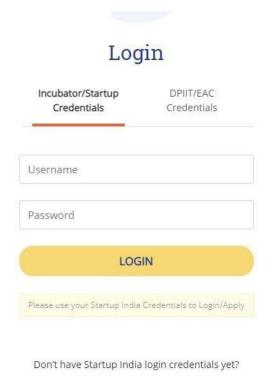
NAVIGATE TO STARTUP INDIA SEED FUND PORTAL AND CLICK ON LOGIN

Note: Before logging in, please ensure that you are a DPIIT recognized Startup. If not, please apply for the recognition process



APPLICATION GUIDE (2/12)



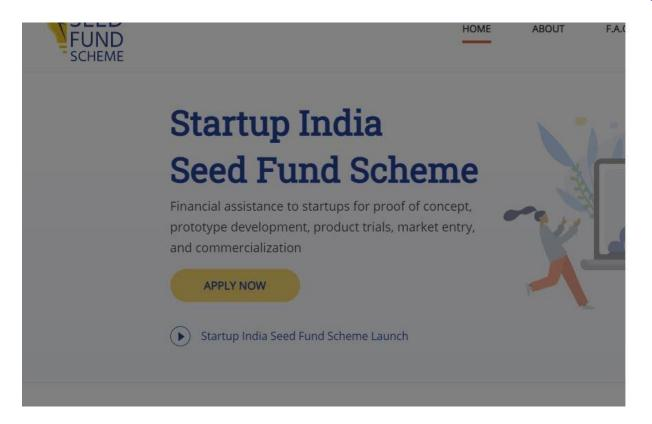


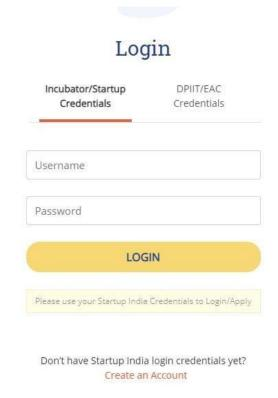
CLICK ON INCUBATOR/STARTUP CREDENTIALS AND ENTER YOUR USERNAME AND PASSWORD AND CLICK ON LOGIN

Note: Username and Password are the <u>Startup India login credentials</u>. The credentials will only work if you are <u>registered as a startup</u> on the Startup India <u>portal</u>



APPLICATION GUIDE (3/12)





CLICK ON CREATE AN ACCOUNT AND REGISTER. IF YOU DON'T HAVE THE STARTUP INDIA LOGIN CREDENTIALS, FOLLOW THE STEPS MENTIONED IN PRIOR SLIDES FOR ACCOUNT CREATION



APPLICATION GUIDE (4/12)

Startup India

Seed Fund Scheme

Financial assistance to startups for proof of concept, prototype development, product trials, market entry, and commercialization

APPLY NOW

CLICK ON APPLY NOW



APPLICATION GUIDE (5/12)

	0	0	0	0		0	0
Authorized Representative	Entity Details	Startup Details	Startup Team	Funding	Details	Incubator Preference	Upload Documents
Name o	f Representative*	First N	Jame		Last Na	me	
Designa	ition*	Enter					
Mobile I	No.*	+91	Ten Digit Mobile	Number			
Email ID)*	Enter					
Board R letter /	esolution / Authori PoA*	UPI	Download LOAD ed file format - PDF	only			
		from aut	person filling this fo thorised signatory o tion for this applica	of the applica	_		

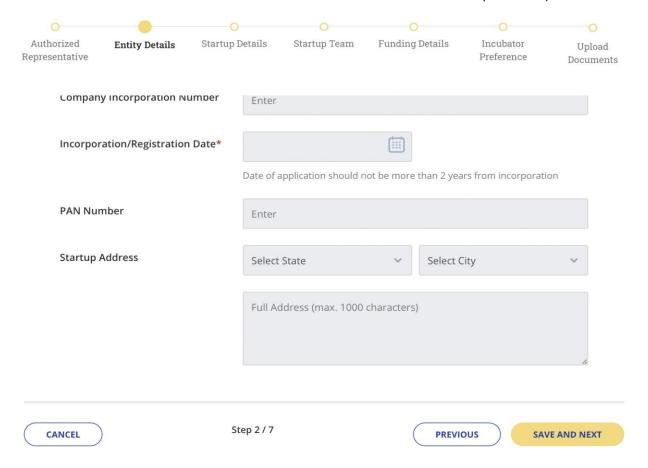
FILL/UPLOAD NECESSARY DETAILS AS PER THE FIELDS

Note: Download the sample document for Board Resolution/ Authorization Letter/ POA



13

APPLICATION GUIDE (6/12)

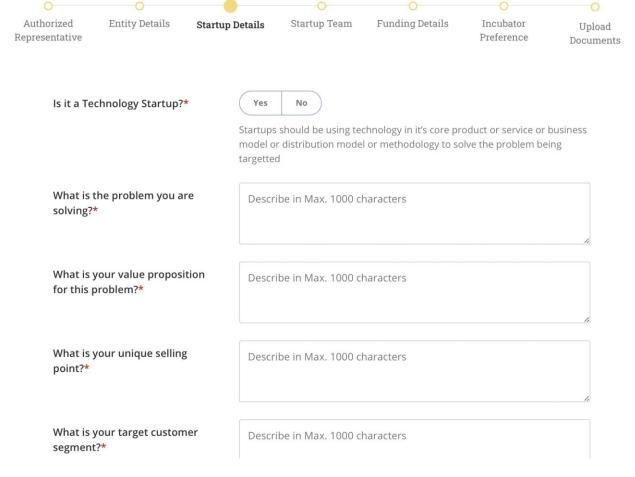


RECHECK THE DATA IN ENTITY DETAILS PAGE AND CLICK ON SAVE AND NEXT

Note: The details on Entity Details are Auto Populated and Cannot be edited. These data points are auto populated only for DPIIT Recognized startups.



APPLICATION GUIDE (7/12)



FILL NECESSARY DETAILS AS PER THE FIELDS AND CLICK ON SAVE AND NEXT



APPLICATION GUIDE (8/12)

0	0	0	0	0	0	0
Authorized depresentative	Entity Details	Startup Details	Startup Team	Funding Details	Incubator Preference	Upload Documents
		Max. 20	00 characters			A
LinkedIn (Optiona		Enter	Profile URL			
No. of fu	ıll-time employees*	• [1			
	I teams along with of full-time employ		lame	No. of ful	l time employees	i
		Enter		_ 1	•	
		<u>+ Add Te</u>	<u>eam</u>			
CANCEL)	Step 4 / 7		PREVIO	ous sa	VE AND NEXT

FILL NECESSARY DETAILS AS PER THE FIELDS AND CLICK ON SAVE AND NEXT



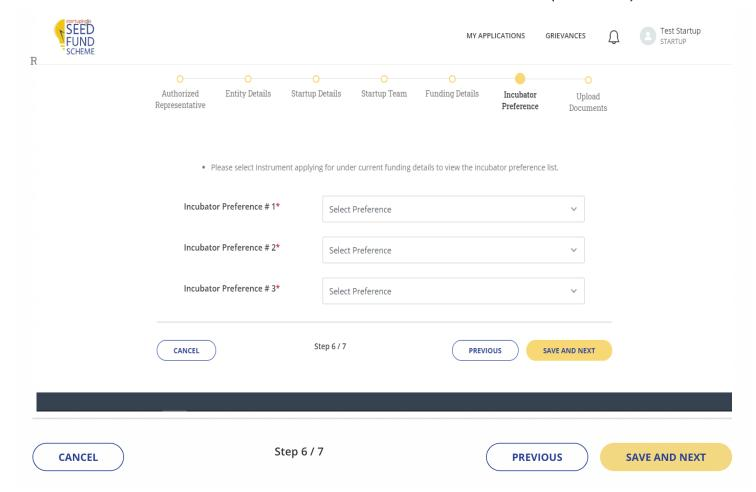
APPLICATION GUIDE (9/12)

0	0	0	0		0	0
Authorized Representative	Entity Details	Startup Details	Startup Team	Funding Details	Incubator Preference	Upload Document
		Quantur	m of Funds Requi	red Enter in (₹)		
Funds Deployment Plan with Broad Expense Categories*				~		
		Amount		Deployment Start Date	Deployment En	d Date
		Enter	•	02/08/2021	02/08/2021	
		+ Add M	<u>ore</u>			
CANCEL)	Step 5 / 7		PREVIO	ous SAV	'E AND NEXT

FILL NECESSARY DETAILS AS PER THE FIELDS AND CLICK ON SAVE AND NEXT



APPLICATION GUIDE (10/12)



SELECT INCUBATOR PREFERENCES AND CLICK ON SAVE AND NEXT

Note: Please select the funding instrument (Grant/Debt/Debenture) under funding details to view the incubator preference list



APPLICATION GUIDE (11/12)

0	0	0	0	0	0	
Authorized Representative	Entity Details	Startup Details	Startup Team	Funding Details	Incubator Preference	Upload Document
	RL showcasing you and/or business n	LIICCI	Video URL			
		us	LOAD red file format - PDF	only Max. size: 15 M	В	
ap cc su	oplicable to the enti orrect and complete uppressed or conce	ty from time to time and no informatio	e. All information n material to the s change in this info	cts, Rules, Regulations provided by us in the subject matter of this ormation or complian	application is true form has been	
CANCEL)	Step 7 / 7		PREVIOUS	SAVE	SUBMIT

CHECK THE SELF DECLARATION BOX AND CLICK ON <u>SUBMIT</u>. YOUR APPLICATION IS SUBMITTED SUCCESSFULLY



APPLICATION GUIDE (12/12)

SEED FUND * SCHEME			М	Y APPLICATIONS	GRIEVANCES	Û	Test Startup 3 STARTUP
	My Application	าร					
	In Progress Se	elected Closed					
	Incubator Prefe	erence (#59)		(VIEW APPLICAT	ION	
	asf sdfds	Submitted					
	Submitted 16 Jul 2021	Application Completeness Checked On In Progress					
	Akshay Kanzarka	ar Submitted					
	Submitted 16 Jul 2021	Application Completeness Checked On In Progress					
	Akshay Kanzarka	ar Submitted					
	Submitted	Application Completeness Checked On					

THE DETAILS REGARDING THE PROGRESS OF APPLICATION CAN BE TRACKED FROM THE SAME DASHBOARD



THANK YOU!